
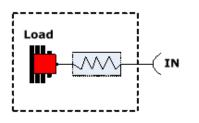


FEATURES:

- Low-PIM performance, -161dBc (min)
- Superior Mechanical Construction
- 30 Watts Power Handling
- Low VSWR from 600MHz to 3800MHz
- RoHS Complaint
- In stock and available immediately



Block Diagram for D302L-30 Series



*** ORDERING INFO:

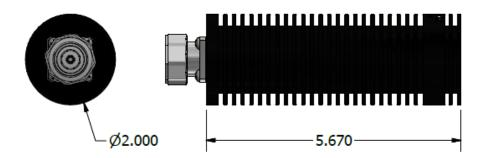
Part #:

D302L-30-* (* - Connector Option)

ELECTRICAL & MECHANICAL SPECIFICATIONS:

Frequency Range:	600MHz – 3800MHz
VSWR	≤ 1.25 (Typ)
Input power:	30 Watts (Avg); 250W (Peak)
Impedance:	50 Ω
Intermodulation (PIM - 3rd):	-161 dBc (Min) (2Tones +40dBm)
Connectors:	4.3-10 (D43) / Nex10 (x10)
Housing Finish:	Aluminum Body
Mounting Method:	Mounting Panel
Weight:	0.60 lbs
Temperature Range:	-35°C to 75°C
Relative Humidity:	5% - 95%
Environment:	IP67

Dimensions for D302L-30-D43



Please contact our sales department at 737-200-7090 or <u>sales@InnowaveRF.com</u> for any custom requirements. © Innowave RF, LLC. All Rights Reserved. Specs can change without notice. Drawings are for reference purpose only.