

700 MHz LTE Band and CDMA/GSM Band Diplexer / Combiner

FEATURES:

- Splits or combines the **700 MHz LTE Band** (698MHz-798MHz) and **CDMA/GSM Band** (824MHz-960MHz)
- Best-in-class Isolation between the 2 signals
- Very low Insertion Loss with superior out of band rejections

Available in DIN, Mini-DIN, 4.3-10 or Type-N Connectors

Low-PIM with High Power Handling

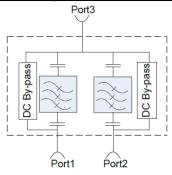
Ease of Mounting with mounting holes and brackets

• Single (901 Series) and Dual (902 Series) units available

RoHS Complaint

- Weatherproof / Outdoor unit
- In Stock to low lead time delivery

Block Diagram for 901-748-892





ELECTRICAL SPECIFICATIONS:

Frequency Bands	700MHz LTE Band 698MHz-798MHz	850MHz CDMA/GSM Band 824MHz-960MHz
Passband Insertion Loss	0.20 dB	
Isolation	≥70dB @ 824MHz - 960MHz	≥70dB @ 698MHz - 798MHz
Return Loss	21 dB	
Impedance	50 Ohms	
Input Power	400 Watts (Avg); 2500 Watts (Peak)	
DC Pass Current	4000 mA (Typ)	
Lightning Protection	8/20S 10kA Pulse (IEC 801-5)	
Intermodulation (PIM - 3 rd)	-161 dBc (2 Tones +43 dBm)	

MECHANICAL SPECIFICATIONS:

Environment:

Connectors: 7/16 DIN (D) / Mini-DIN (MD) / 4.3-10 (D43) / Type-N (N)

Housing Finish: Aluminum Body

IP67

Mounting Method: Mounting Panel *** ORDERING INFO:


Temperature Range: -35°C to 75°C Single Model: Part#: 901-748-892-*

Relative Humidity: 5% - 95% **Dual Model:** Part#: 902-748-892-*


* - Connector Option

700 MHz LTE Band and CDMA/GSM Band Diplexer / Combiner

Dimensions for 901-748-892-D



Dimensions for 902-748-892-D



Please contact our sales department at 737-200-7090 or sales@InnowaveRF.com for any custom requirements.

© Innowave RF, LLC. All Rights Reserved. Specs can change without notice. Drawings are for reference purpose only.